X-Cite® Fluorescence Illumination • In Control

X-Cite XYLIS[™] II

Brilliance Across the Spectrum

Powerful LED fluorescence illumination for both compound and stereomicroscopes

Broad spectral coverage for excitation from DAPI to Cy7

X-Cite Xylts II

EACELITAS

Precise intensity control for sensitive samples

Convenient light guide delivery

Low maintenance and mercury-free

Whisper quiet operation



A true arc lamp replacement for making the switch to LED.

Better Performance, Less Noise

Introducing X-Cite XYLIS[™] II. With improvements across its broad spectrum and sound levels 10dB quieter than the original XYLIS, the only thing you'll notice is great performance. Researchers can enjoy the benefits of LED technology without compromising on price, flexibility, or performance. No more hesitation, no more excuses.

Brightness of an Arc Lamp

Specially selected LEDs built into the X-Cite XYLIS II are powerful enough to replace arc lamps on both compound and stereomicroscopes. The impressive output and low maintenance of XYLIS II can help breathe new life into underused microscopes and make better use of laboratory resources.

Broad Spectral Coverage

Like the original XYLIS, XYLIS II covers an extended spectral range, providing excitation from DAPI to Cy7. Spectral highlights include:

- DAPI: Two X-Cite XYLIS II models are available to provide a choice of UV excitation. XT730S has a 365nm LED for a closer match to arc lamp output and compatibility with the narrow 365 DAPI filter sets which come standard in most microscopes. XT730L has a 385nm LED for use with sensitive specimens and 385 DAPI filter sets which are becoming increasingly common.
- TRITC/Tx Rd/mCherry: X-Cite XYLIS II incorporates Excelitas' patented and award-winning LaserLED Hybrid Drive® technology, utilizing high efficiency lasers to excite a phosphor layer and generate light from 500nm to 600nm. The resulting intense, broad peak ensures plenty of power in this critical part of the spectrum.
- Cy7: X-Cite XYLIS II includes a 735nm peak for Cy7 excitation. Labs no longer have to choose between the benefits of LEDs and keeping their spectral options open.

Flexibility to Suit Application Needs

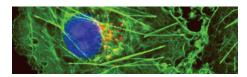
In addition to its powerful output and broad DAPI to Cy7 spectral range, X-Cite XYLIS II offers the ultimate in flexibility. Delivering light through a light guide, XYLIS II can be used with more than a dozen microscope adaptors or, where the microscope design allows, with the light guide alone. X-Cite XYLIS II can be installed on just about any new imaging system or used to retrofit the microscopes labs have depended on for years. Offered in two models with a choice of UV wavelengths (365nm or 385nm), labs may choose the one that is suitable for their preferred or existing DAPI filter sets. "UV Off" mode disables the UV LED when it is not required at all, protecting sensitive samples and extending light guide lifetime. The whisper quiet operation of the XYLIS II makes it ideal for use in multi-station **FISH labs** and any imaging facility wishing to maintain a peaceful environment for conducting research.

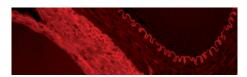
Exceptional Control with Built-in Options

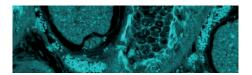
When it comes to control options, all are built into every X-Cite XYLIS II – each system includes manual fingertip control with speedDIAL, hands-free operation with a foot pedal, as well as USB and TTL inputs for automated applications.

X-Cite XYLIS II's ergonomic speedDIAL is designed with a large speed-sensitive intensity dial that doubles as an ON/OFF button, allowing for quick and intuitive control of illumination. With a simple double tap on speedDIAL, users can quickly jump to a favorite intensity setting.

Take full advantage of LED instant ON/OFF capability to limit photobleaching and phototoxicity with ultra-fast PC control or TTL triggering. X-Cite XYLIS II can be driven by commercial imaging software, and an SDK is available to develop customized control solutions.







X-Cite Costs & Energy Savings

X-Cite XYLIS II allows researchers to reduce the amount of hardware required by an imaging system – replace an arc lamp, separate shutter and neutral density filters – all with a single device. All systems include high speed shuttering, 1% power adjustment, and multiple manual/automated control options. Enjoy the long-term benefits of using LED technology, including long lifetimes, consistent output, lower maintenance, fewer consumables, reduced energy use, and zero mercury waste.

X-Cite[®] Xylts II

Potential Cost and Energy Savings with LEDs

Table 1: Cost of Ownership (per 20,000 hours of "ON time")

	HBO	X-Cite 120Q	X-Cite XYLIS II
Replacement Lamps	100	10	-
Mercury Content	1100 mg	200 mg	-
Lamp Costs	\$15,000	\$7,000	-
Replacement Light Guides	-	5	2
Light Guide Costs	-	\$2,225	\$890
Bulb Disposal (\$5/bulb)1	\$500	\$50	-
Maintenance Costs (bulb, \$20/hr) ²	\$1,000	\$17	-
TOTAL	\$16,500	\$9,292	\$890
Hourly Cost ³	\$0.825	\$0.465	\$0.045
Annual Cost ⁴	\$1,650	\$929	\$11

Table 2: Energy Consumption (per day)

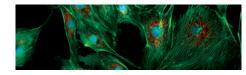
	НВО	X-Cite 120Q	X-Cite XYLIS II
ON Time ³	8 Hours	8 Hours	1 Hour
Lamp Lifetime Used	4%	0.4%	0.004%
Energy Used⁵	1.24 kWh	1.92 kWh	0.24 kWh
Electricity Cost (per day) (\$0.15/kWh) ⁶	\$0.19	\$0.29	\$0.04
Electricity Cost (per year) ⁴	\$46.50	\$72.00	\$9.00

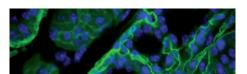
Notes:

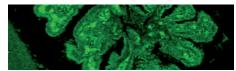
1. Mercury-Free Microscopy white paper: www.mygreenlab.org.

- 2. Assumes 30 min to change/align HBO lamp, 5 min for X-Cite 120Q.
- 3. Assumes 8 hour day, 4 x 15 min imaging sessions. Arc lamps left on for the day and LEDs on continuously during each session.
- 4. Assumes a 5 day week x 50 weeks.
- 5. Calculated based on published technical specifications.
- 6. Typical rate. Actual rates will vary by region and/or time of day.

With instant ON/OFF capabilities, intense output and whisper quiet operation, X-Cite XYLIS II is the ultimate partner to advance your fluorescence imaging research.

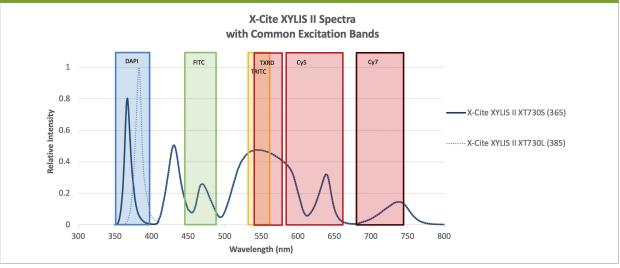






TECHNICAL SPECIFICATIONS				
	Model: XT730S	Model: XT730L		
Wavelength Range	360-770nm	380-770nm		
LED Peaks (nm)	365, 430, 475, 545, 635, 735	385, 430, 475, 545, 635, 735		
Input Power Supply	Universal input 100-240VAC, 50/60Hz			
Current	2.4 - 1.0A			
LED ON/OFF Response Times	100 μs TTL / 1 ms USB			
Control Options	speedDIAL			
	ON/OFF - TTL compatible			
	RS-232 commands (SDK available), USB			
	Foot Pedal (optional)			
I/O Connections	BNC input USB (B-type)			
	3.5mm stereo plug			
Dimensions (W x H x D)	130mm x 250mm x 260mm (5.1" x 9.8" x 10.3")			
Weight	5.2 kg (11.6 lbs)			
Certifications	CE, RoHS, UKCA, KC, PSE compliant			
Warranty	LEDs: 25,000 hours or 3 years All other X-Cite XYLIS II components: 1 year, parts and labor (excluding LLG)			
Patents	X-Cite XYLIS II incorporates technology protected by patent US#9,239,133			





Filter bands shown: 377/50, 470/40, 545/25, 560/40, 620/60, 710/70.



www.excelitas.com x-cite@excelitas.com

2260 Argentia Road Telephone: +1 905 821-2600 Mississauga, Ontario Toll Free (USA and CAN): +1 800 668-8752 L5N 6H7 CANADA Fax: +1 905 821-2055

For a complete listing of our global offices, visit www.excelitas.com/locations © 2023 Excelitas Technologies Corp. All rights reserved. The Excelitas logo and design are registered trademarks of Excelitas Technologies Corp. All rights reserved. The Excelitas logo and design are registered trademarks of Excelitas Technologies Corp. All rights reserved. The Excelitas logo and design are registered trademarks of Excelitas Technologies Corp. All rights reserved. The Excelitas logo and design are registered trademarks of Excelitas Technologies Corp. All other trademarks not owned by Excelitas Technologies or its subsidiaries that are depicted herein are the property of their respective owners. Excelitas reserves the right to change this document at any time without notice and disclaims liability for editorial, pictorial or typographical errors.